

## Chapter 3


# Deny an Allowed Authorization in Consent Manager

from Using Consent Manager to Control Access to Your Data Guide

Published on Nov 12, 2019 5:11PM

Last modified Dec 10, 2021 1:06PM





## **ADP Copyright Information**

ADP, the ADP logo, and Always Designing for People are trademarks of ADP, Inc.

Windows is a registered trademark of the Microsoft Corporation.


All other trademarks are the property of their respective owners.

Copyright © 2021 ADP, Inc. ADP Proprietary and Confidential - All Rights Reserved. These materials may not be reproduced in any format without the express written permission of ADP, Inc.

These materials may not be reproduced in any format without the express written permission of ADP, Inc. ADP provides this publication "as is" without warranty of any kind, either expressed or implied, including, but not limited to, the implied warranties of merchantability or fitness for a particular purpose. ADP is not responsible for any technical inaccurancies or typographical errors which may be contained in this publication. Changes are periodically made to the information herein, and such changes will be incorporated in new editions of this publication. ADP may make improvements and/or changes in the product and/or the programes described in this publication.

Published on Nov 12, 2019 5:11PM

Last modified Dec 10, 2021 1:06PM



# **Chapter Contents**

#### Chanter 3

Deny an Allowed Authorization in Consent Manager

## Chapter 3

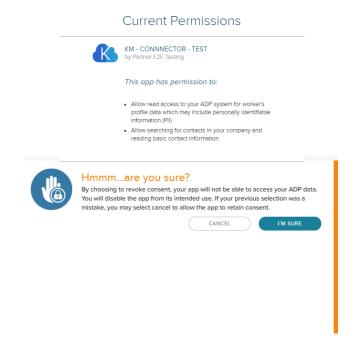
## Deny an Allowed Authorization in Consent Manager

#### To block an app from accessing your data:

- 1. In a browser, go to https://adpapps.adp.com/consent-manager.
- 2. If prompted, log in with your ADP credentials. The Consent Manager opens, showing requests, allowed, and denied consents for apps you have purchased.



3. In the Allowed Consents list, find the app that you want to block from accessing your data, and click the **Deny** button for that app. The Current Permissions window appears with an " ... are you sure?" message.



4. Click the I'm Sure button. A message appears confirming that the app no longer has access to your ADP data.

## **Current Permissions**



#### This app has permission to:

- Allow read access to your ADP system for worker's profile data which may include personally identifiable information (PII)
- Allow searching for contacts in your company and reading basic contact information



## Done! This app will not have access to your ADP data.

You may modify this setting and manage other account permissions at any time through the ADP Consent Manager.

\_\_\_\_

5. Click **Continue** to return to the Consent Manager.